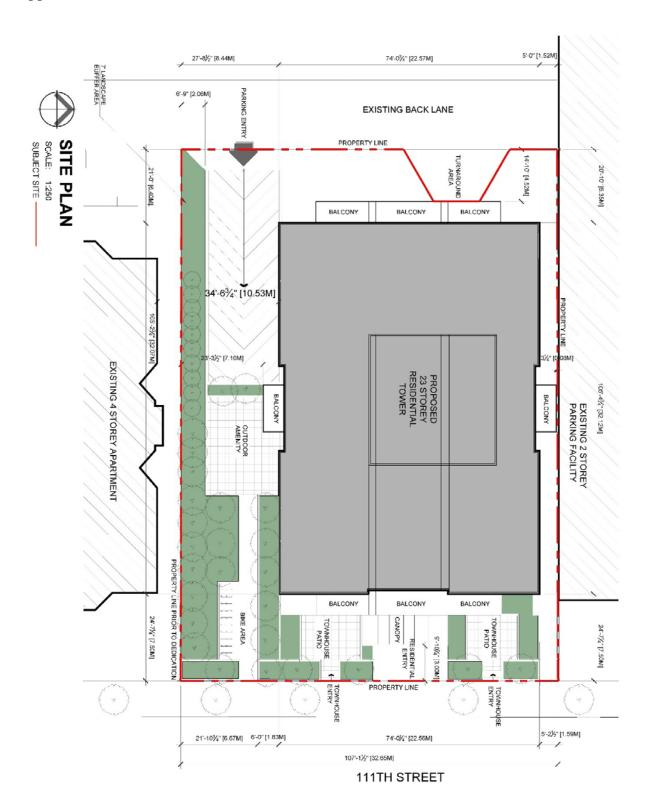
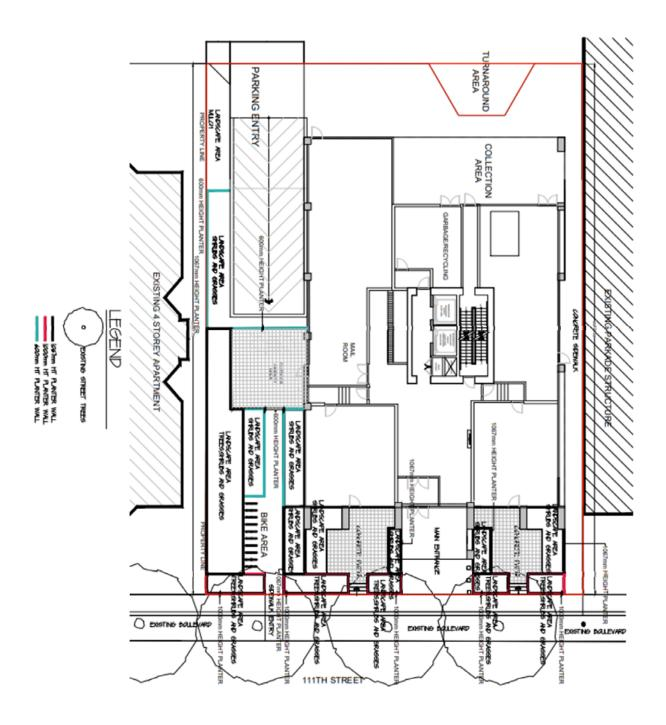
# **Appendix 1: Site Plan**



# **Appendix 2: Landscape Plan**





# **Appendix 3: East Elevation**



## **EAST ELEVATION**

SCALE: 1:500
SUBJECT SITE -----

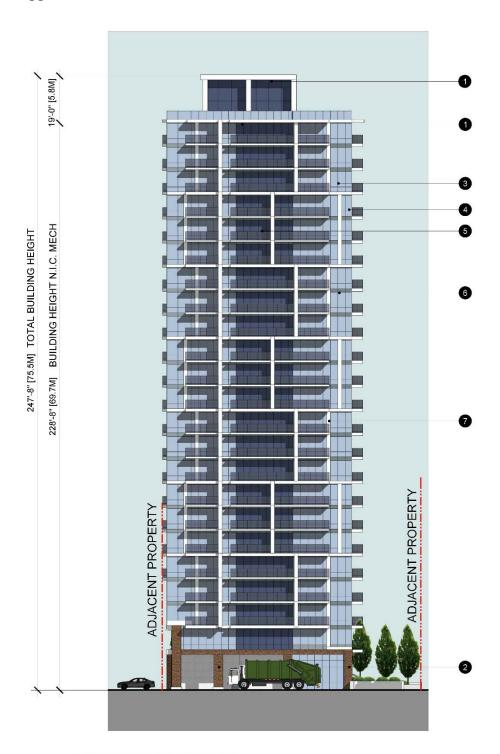
**Appendix 4: South Elevation** 



### **SOUTH ELEVATION**

SCALE: 1:400
SUBJECT SITE -----

# **Appendix 5: West Elevation**



ARCHITECTURAL PAINTED CONCRETE:

2 BRICK VENEER

3 ALUMINUM MULLION:

7 GLASS WINDOW WALL:

WEST ELEVATION

SCALE: 1:500
SUBJECT SITE ------

# **Appendix 6: North Elevation**



# NORTH ELEVATION

SCALE: 1:500 SUBJECT SITE -----